# ePortfolios

Supporting Lifelong Learning









# Scaffolding Student Teachers' Personal Learning Environments (PLE)

#### Anne-Maria Korhonen


- Senior Lecturer, HAMK
   University of Applied
   Sciences / The school of
   Professional Teacher
   Education
- Researcher, PhD student, University of Turku

#### Research topics

- The online learning process and scaffolding in student teachers' personal learning environments
- Discovering professional student teachers' competence through ePortfolios
- Empowering ePortfolio process



#### Content

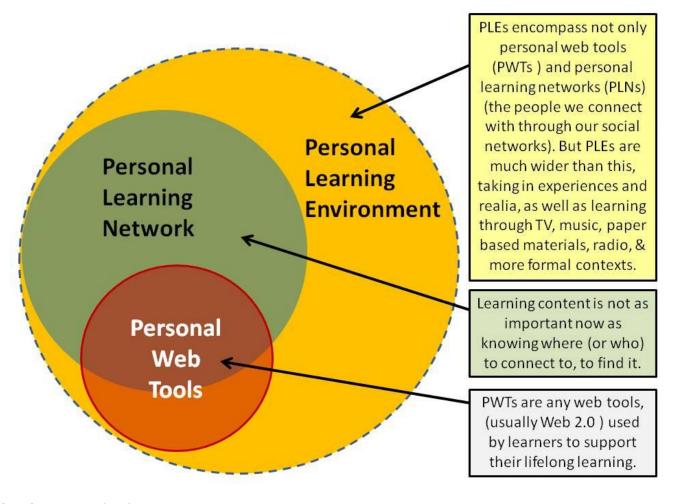


"The didactic gives the logic for designing guidance activities over a period of typically 1-2 years. The purpose is that the young people become "ready and competent for making a choice". The focus is on the individual, even when activities take place collectively or group wise."

- The idea of PLE (personal learning environment)
- ePortfolio: workspace and showcase
- Cases
- Discussion

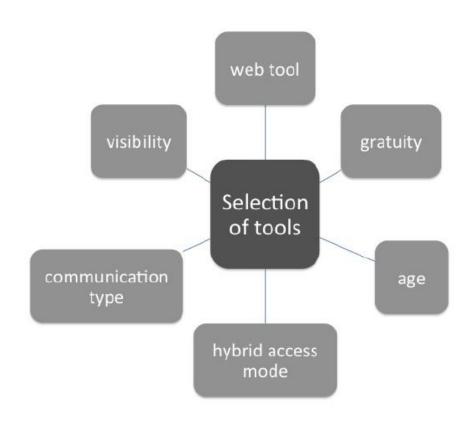


#### PLE & PLN



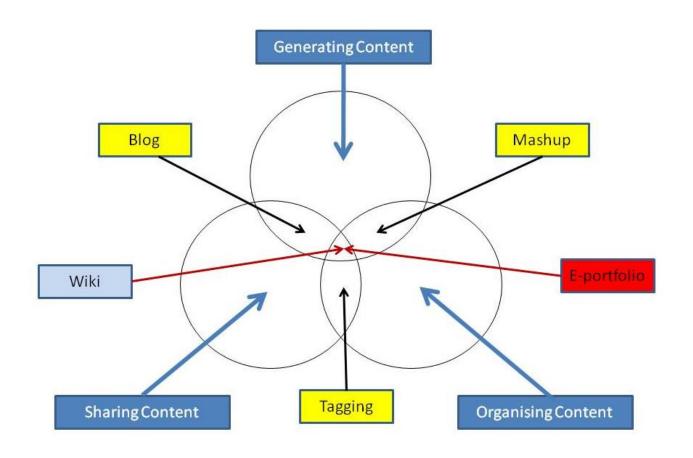


# Students select web tools based on PLE perspective






#### Web tools for PLE





#### ePortfolio



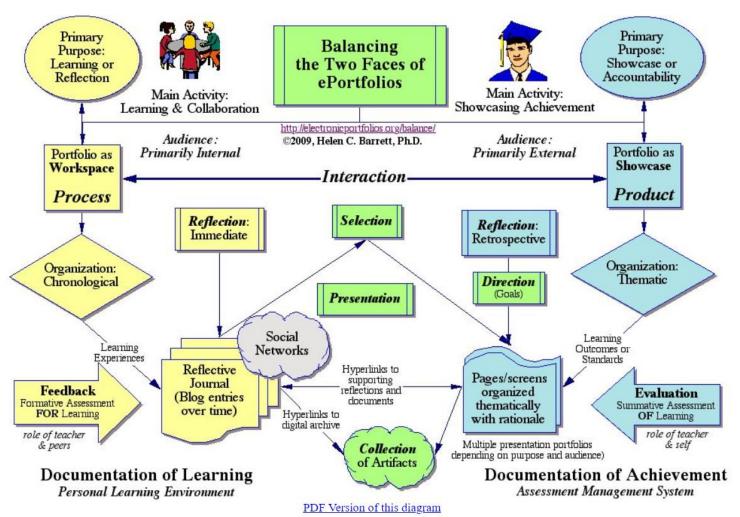


- Profession
- The most important achievements of competences (experience, knowledge, tacit knowledge, compentece)
- Presentable
- From workspace to showcase (documentation)



#### Two faces of ePortfolio

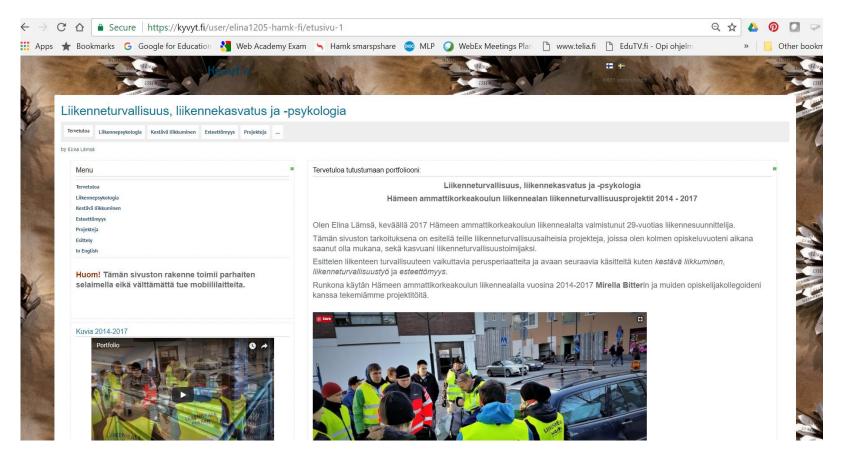
By Barret, H. (2011) Balancing the Two Faces of ePortfolios in *Education for a Digital World: Advice, Guidelines, and Effective Practice from Around the Globe*.





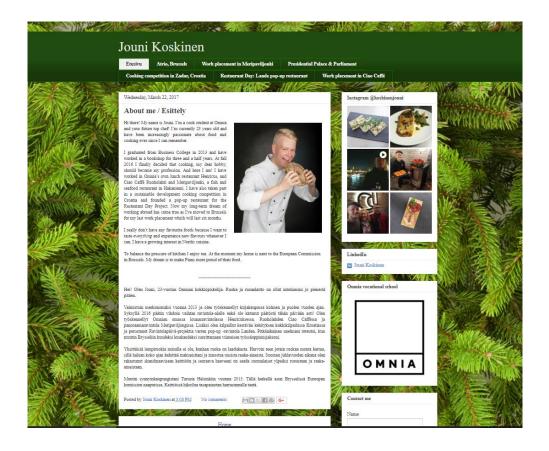
## <u>Kyvyt.fi</u>







#### Google / Blogger



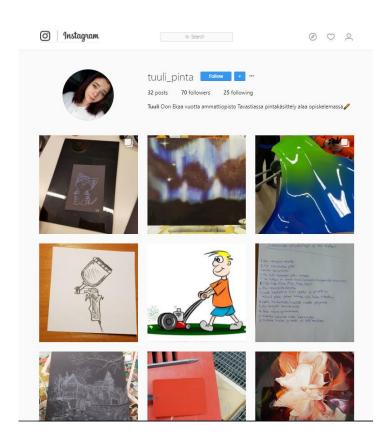






## Case: Instagram



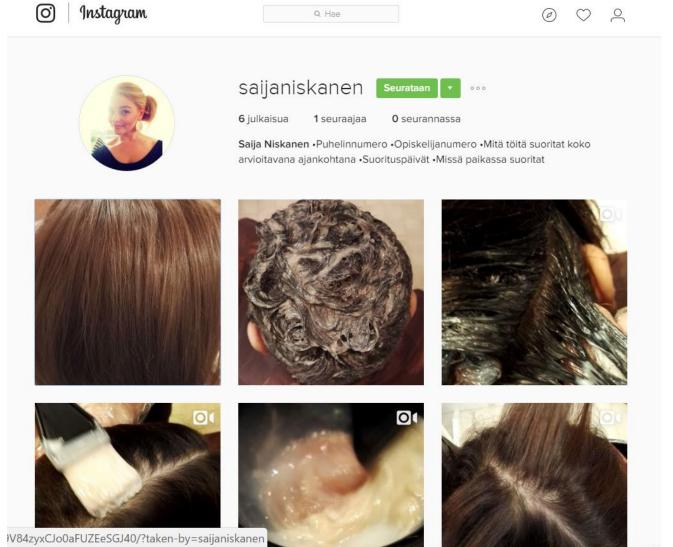


- Assignments
  - Workplace
  - Homework
  - At school
- Reflection
- Assessment
  - Peers
  - Teachers
  - Workplace mentors



### Case: Instagram







# Competences visual by videos

Mobile videos and editing











# Competences visual by

**Photos** 

**Pictures** 

Graphics

Mindmaps

Cartoon strips



# Where do you want to scaffold your students?

- What to document?
  - For learning / workspace
  - To show competences / showcase
- By whic tools to make artefacts?
- LMS / PLE
  - Or how to combine?
- What to assess? How? Who?
- Learning processes supporting lifelong learning & ePortfolio process needs a learning design
  - Pedagogical approach
  - Scaffolding activities
  - Technical skills
  - Social networking



## Thank you!



Anne-Maria Korhonen
HAMK Ammatillinen opettajakorkeakoulu
anne-maria.korhonen@hamk.fi
korhonen.annemaria@gmail.com
@akorhonen
Tel. +358 50 574 5942

